## **Supplementary files**

CircRNA\_100395 inhibits cell proliferation and metastasis in ovarian cancer via regulating miR-1228/p53/epithelial-mesenchymal transition (EMT) axis

Author name Xian Li<sup>\*,#,1</sup>, Shuihua Lin<sup>\*,2</sup> Zhifeng Mo<sup>3</sup>, Jinxing Jiang<sup>4</sup>, Haifeng Tang<sup>5</sup>, Cailin Wu<sup>6</sup>, Jian Song<sup>7</sup>

## **Results**

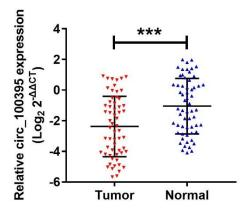


Figure S1. circ\_100395 was significantly down-expressed in ovarian cancer tissues than that in adjacent normal tissues evaluated by RT-qPCR.

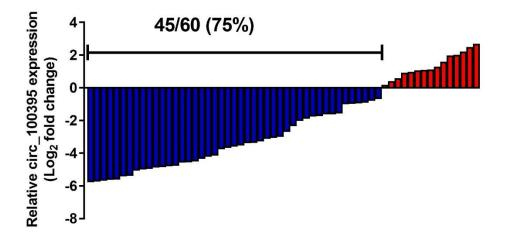


Figure S2 The relative circ\_100395 expression was down-regulated in 75% (45/60) patients with ovarian cancer revealed as the form of Log2 (T/N).

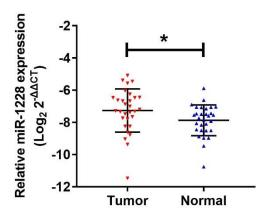


Figure S3. miR-1228 was significantly overexpressed in ovarian cancer tissues than that in adjacent normal tissues evaluated by RT-qPCR.

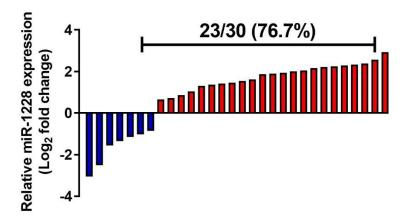


Figure S4. The relative miR-1228 expression was up-regulated in 76.7% (23/30) patients with ovarian cancer revealed as the form of Log2 (T/N).

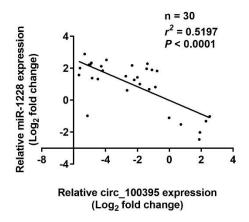


Figure S5. Correlation between circ\_100395 and miR-1228 at mRNA levels in 30 paired human ovarian cancer tissues.