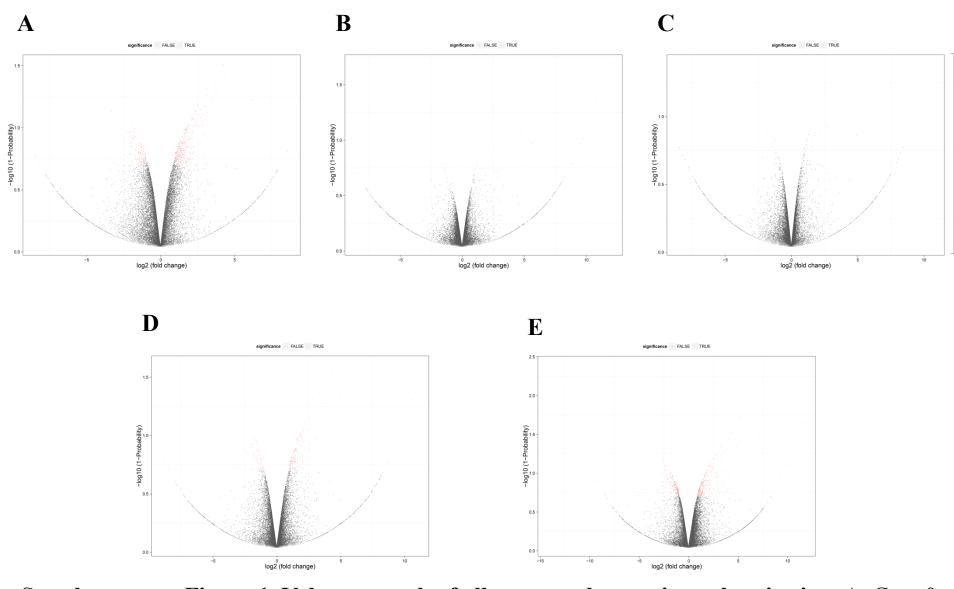
Differentially Expressed Genes of HepG2 Cells Treated with Gecko Polypeptide Mixture

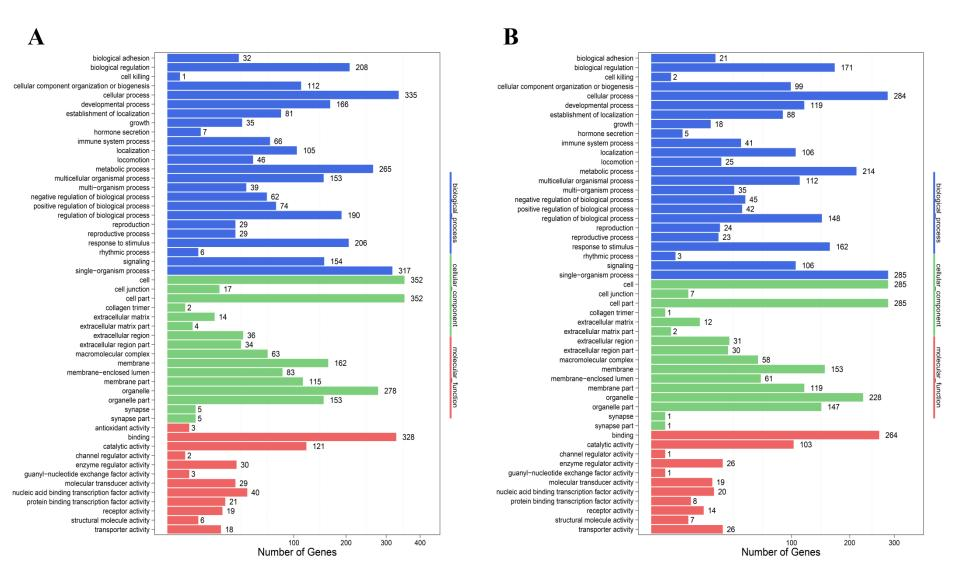
Yi-Meng Duan¹, Ying Jin¹, Meng-Li Guo¹, Leng-Xin Duan¹, Jian-Gang Wang^{1*}

¹Medical College, Henan University of Science and Technology, Luoyang 471023,

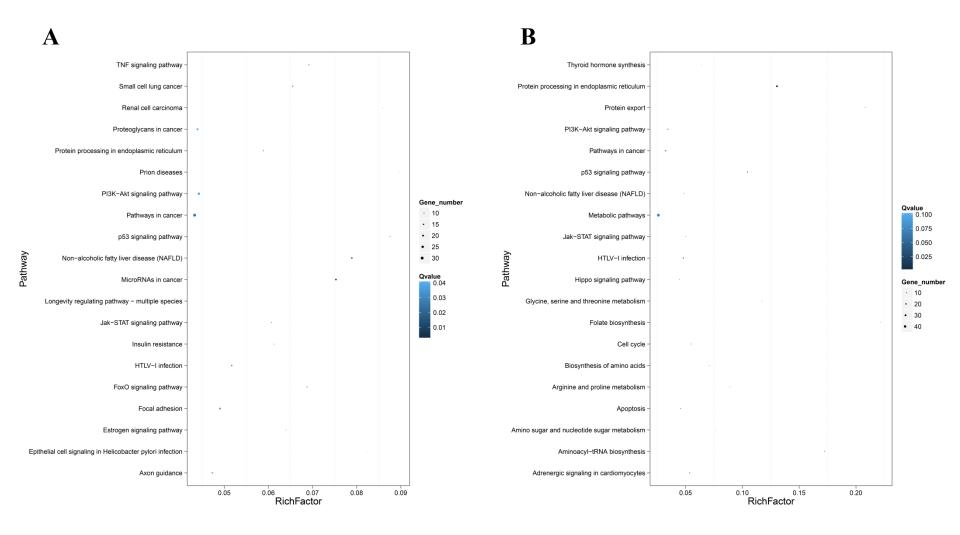
Henan Province, China



Supplementary Figure 1. Volcano graph of all expressed genes in each pairwise. A. Con_0 h VS GPM_6 h_03. B. Con_0 h VS GPM_6 h_03. C. Con_0 h VS GPM_6 h_03. D. Con_0 h VS GPM_24 h_03



Supplementary Figure 2. GO analysis of DE genes in cells treated with GPM. A. Con_0 h VS GPM_6 h_03. B. Con_0 h VS GPM_24 h_03



Supplementary Figure 3. KEGG analysis of DE genes in cells treated with GPM. A. Con_0 h VS GPM_6 h_03. **B.** Con_0 h VS GPM_24 h_03