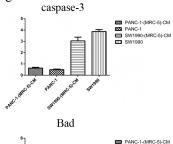

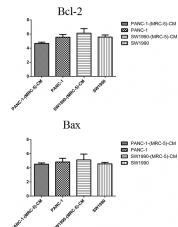
Supporting legends

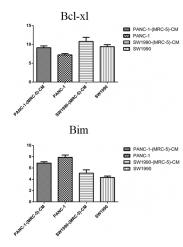
- Fig. S1 The ratio discrepancy of apoptosis-related proteins
- Fig. S2-3 The ratio discrepancy of EMT-related proteins
- Fig. S4-5 The ratio discrepancy of EMT-related genes
- Fig. S6 The ratio discrepancy of MMPs at the mRNA level
- Fig. S7 The ratio discrepancy of adhesion-associated molecules at the mRNA level
- Fig. S8-9 The ratio discrepancy of integrins at the mRNA level
- Fig. S10-11 The ratio discrepancy of cell polarity complexes at the mRNA level
- Fig. S12 The ratio discrepancy of apoptosis-associated genes at the mRNA level

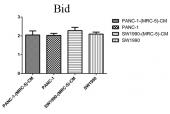





















P-SRC-418

