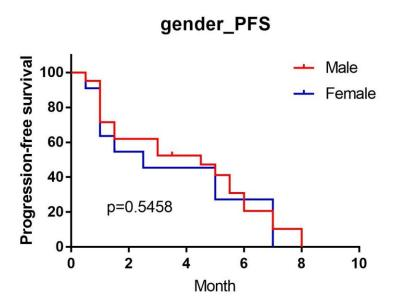
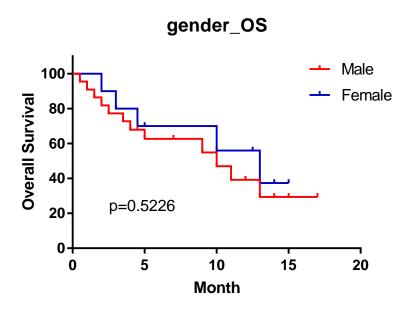
Supplementary Figures

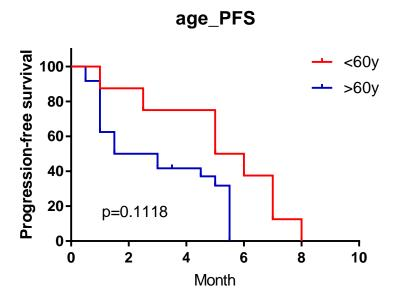
Supplementary Figure 1. Kaplan-Meier curve for progression-free survival of the patients by gender



Supplementary Figure 2. Kaplan-Meier curve for overall survival of the patients by gender



Supplementary Figure 3. Kaplan-Meier curve for progression-free survival of the patients by ages



Supplementary Figure 4. Kaplan-Meier curve for overall survival of the patients by ages

